Breakout Room

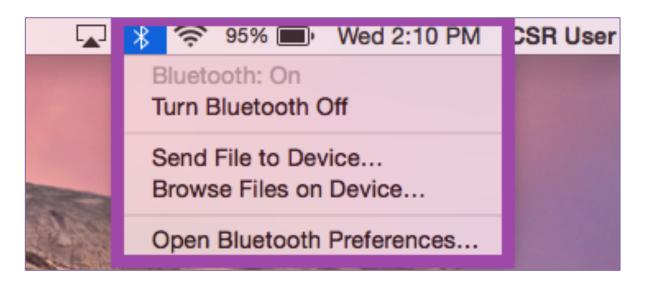


Connect Laptop: HDMI or VGA



3/table

Connect MAC (iOS) Wireless Device: Enable Bluetooth





UNIVERSITY of WASHINGTON

Connect MAC (iOS) Wireless Device: Enable UW Wi-Fi / Network

| | 🛜 95% 💷 Wed 2:10 PM CS | R User | Q |
|---------|--|--------|---------|
| | Wi-Fi: Looking for Networks Turn Wi-Fi Off | | |
| | University of Washington | (î: | |
| A STATE | Moto G (5) Plus 2530 | (¢ | |
| XXX | Device wireless | ((t· | |
| | Join Other Network Create Network Open Network Preferences | | ALC: NO |

UNIVERSITY of WASHINGTON

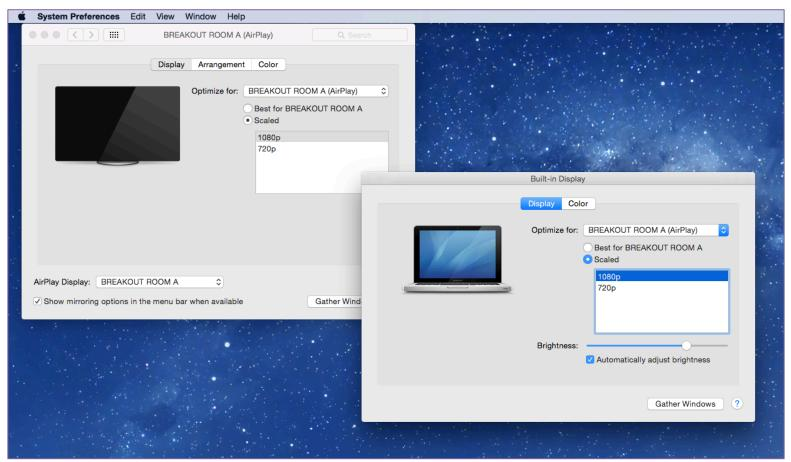
MAC (iOS): Choose Room from AirPlay Display /

Enter Code

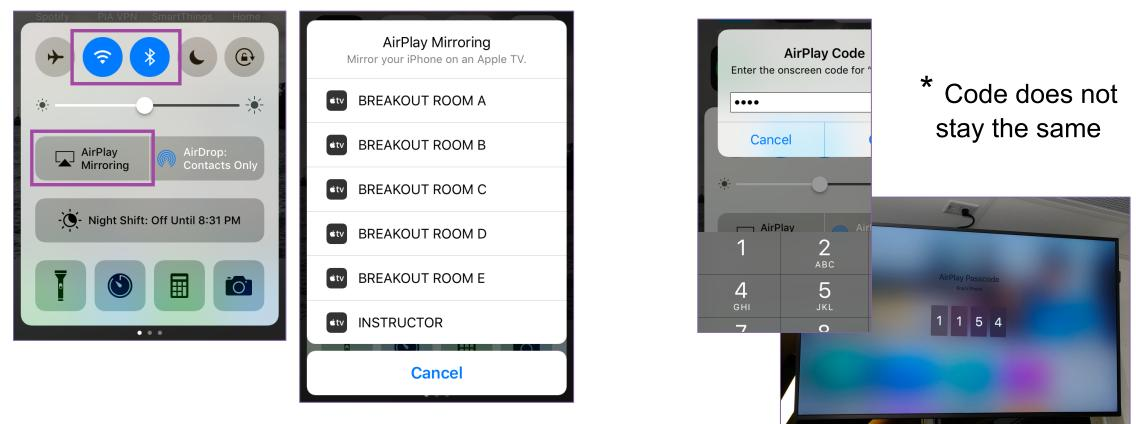
| System Preferences Edit View Window Help | AirPlay Device Password |
|--|---|
| O IIII Built-in Display Q Search | Enter the AirPlay code for "BREAKOUT ROOM A". |
| Display Color | code |
| Resolution: O Default for display Scaled Brightness: | Cancel OK |
| ✓ Automatically adjust brightness | |
| | AirPlay Passcode |
| | 4 2 6 0 |
| AirPlay Display 🗸 Off | |
| Show mirror BREAKOUT ROOM A ailable ? | Code does not |
| GRO-5 SON-T442-L&IT SON-T652-ONR TABLE 1 | stay the same |

UNIVERSITY of WASHINGTON

MAC (iOS) Wireless Device Connected



iPhone: Choose Room from AirPlay Mirroring / Enter Code



iPhone Wireless Device Connected



Show/switch content



3 wired/table1 wireless/table